

## **Engine**

- Brand new designed 4V Engine
- Max. Horsepower: 2.6/8.5/9.9 kW
- Max. Torque : 3.4/10.4/11.8 Nm
- 50/125/150 cc

#### **Frame**

- · Front access for refueling
- Under-seat storage for one open face helmet
- · Convenient hook
- · Front glove box

## **Electrical**

- LED Headlight / Rear lights / Turn Signals
- USB Charger
- · LCD Dashboard

## **Appearance**

Modern Retro Design

## Suspension

- FR / RR Disc Brake System
- FR / RR Dual Suspension (Three Stage Adjustable)
- · Anti-Lock Braking System ABS











The brand new designed 4V technology engine has an increase of 1.4kW compared to its predecessor (125 cc). It provides smooth and linear output throughout its power band.

# **Brand New Designed 4V Engine**

The roller rocker arm in the engine reduces friction within the valve driving system. The lightweight cylinder head further enables the engine to generate ample power throughout the entire spectrum of speed.





## **Quiet Ride**

KYMCO Like employs several advanced engine mechanisms to reduce the operational noise for a quiet ride.

- High rigidity cam shaft holder minimizes the friction sound from valves
- Better cam shaft-balance optimizes performance efficiency
- Use of helical gear in the transmission reduces gear running sound
- · A bearing tensioner design reduces possible cranking noise at high rpm
- Intake confined within resonance compartment reduces low frequency noise





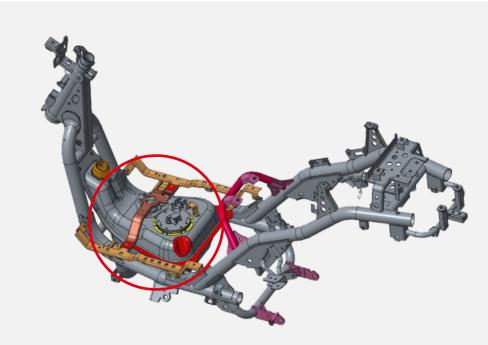






# **Steady and Comfortable**

The KYMCO Like utilizes an exclusive S.S.C. horizontal engine support frame to help balance the weight transfer between the engine and the frame. It further prevents the lifting effect during acceleration and significantly improves the comfort of your ride.

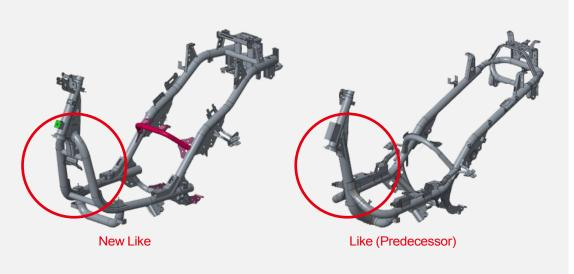


# **Better Balance and Stability**

The fuel tank of the KYMCO Like is positioned in front and under the floor to lower the center of gravity for increased balance.

# **High Rigidity Frame Design**

The new KYMCO Like is equipped with a front bi-beam frame design which increases the torsion resistance and provides more stability and comfort.







(more)





# **Full LED Lightings**

The KYMCO LIKE comes with LED lightings, adding a distinctive charm of modern design. It provides the brightness required, and consumes less energy than traditional bulbs.

## Front LED Headlight

The wide coverage of the bright LED headlight ensures excellent visibility for the night-riders.

## **LED Turn Signals**

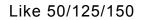
The amber diamond cut SMD LED turn signal is covered with a transparent shield. It enhances the brightness and visibility for riding at night.





• Digital Clock • Speed • Battery Voltage • Fuel Level • USB Charging Port Status









## **SUSPENSION**

Front Tire: 110/70-12; Rim MT2.75 x 12 Rear Tire: 130/70-12; Rim MT3.0 x 12

High rigidity lightweight aluminum rims improve vehicle handling.









# 5 in 1 Ignition Switch

Ignition, seat lock and fuel cap opening functions are combined in one.



## **Glove Box with USB Port**

A glove box with a built-in USB port is most convenient to store your electronic gadgets.



# **Front Gas Fueling Opening**

The opening for refueling is located in the front for easy access.

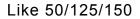




# Anti-Theft Glove Box

The glove box can be opened once the key is turned in the ignition switch. It is automatically locked when the handlebar lock is engaged.







# **Specifications**

MODEL	Like 50	Like 125	Like 150
Emission Regulation	Euro 4	Euro 4	Euro 4
ENGINE			
Engine	4-Stroke, 2V, single Cylinder	4-Stroke, 4V, single Cylinder	4-Stroke, 4V, single Cylinder
Cooling System	air cooling	air cooling	air cooling
Fuel System	Fuel Injection	Fuel Injection	Fuel Injection
Actual Displacement	49.6 cc	124.8 cc	150 cc
Max. Horsepower	2.6 kW @ 6500 rpm	8.5 kW @ 8500 rpm	9.9 kW @ 8500 rpm
Max. Torque	3.4 Nm @ 7000 rpm	10.4 Nm @ 6500 rpm	11.8 Nm @ 6500 rpm
FRAME			
Weight	103 kg	115 kg	115 kg
Dimensions (L x W x H)	1935 x 690 x 1145 mm	1935 x 690 x 1145 mm	1935 x 690 x 1145 mm
Seat Height	790 mm	790 mm	790 mm
Wheel Base	1314 mm	1314 mm	1314 mm
Fuel Tank Capacity	7.0 liters	7.0 liters	7.0 liters
SUSPENSION			
Front Tire	110/70-12	110/70-12	110/70-12
Rear Tire	130/70-12	130/70-12	130/70-12
Rim Material	Aluminum Alloy	Aluminum Alloy	Aluminum Alloy
Front Suspension	Telescopic	Telescopic	Telescopic
Rear Suspension	Unit Swing	Unit Swing	Unit Swing
Front Brake System	Disk φ220 mm	Disk φ220 mm	Disk φ220 mm
Rear Brake System	Disk φ110 mm	Disk φ200 mm	Disk φ200 mm
ABS / CBS	_/_	*/*	<b>*</b> /—

Note: photo & specification may differ from the actual model available in your area.



KYMCO is one of the global leading powersports brands. KYMCO's mission is to create personal vehicles that win the hearts of consumers all over the world. KYMCO always goes above and beyond to bring to customers the most thoughtful riding experience for everyday life. KYMCO's current product range includes scooters, motorcycles, mobility scooters, ATVs and utility vehicles.

You can learn more about KYMCO at www.kymco.com

## Company Name

KYMCO Group

KWANG YANG MOTOR CO., LTD.

### **Head Office**

80794 No.35, Wansing St., Sanmin District, Kaohsiung City, TAIWAN Tel: +886-7-382-2526 (main)

E-mail: service@mail.kymco.com

#### Established

June 1964

## Chairman

Allen Ko